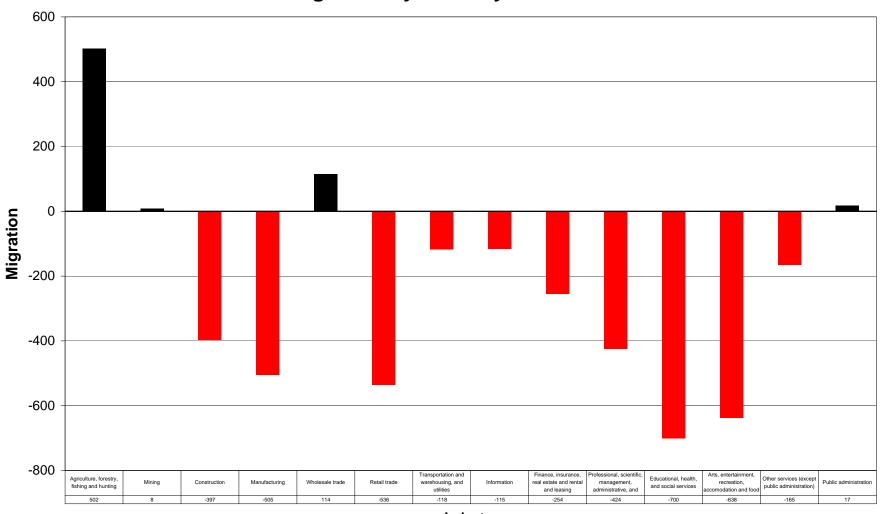
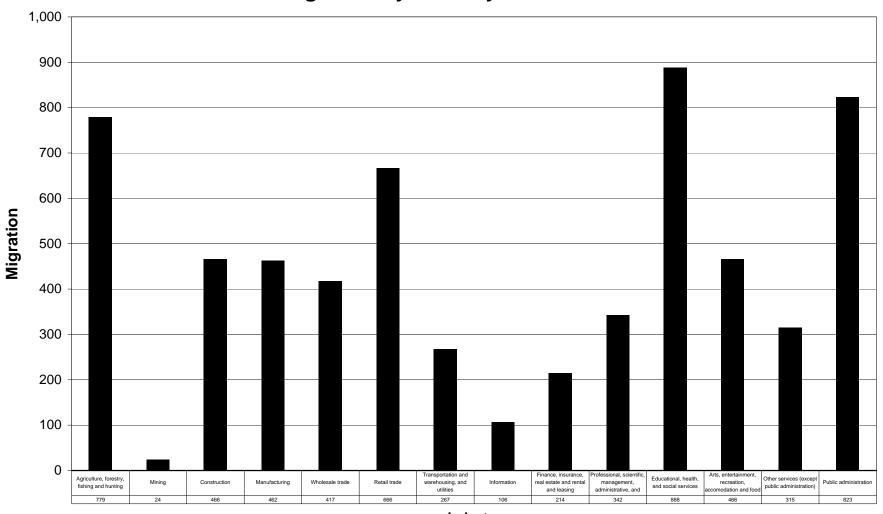
Imperial County, California Net Migration by Industry 1995 - 2000



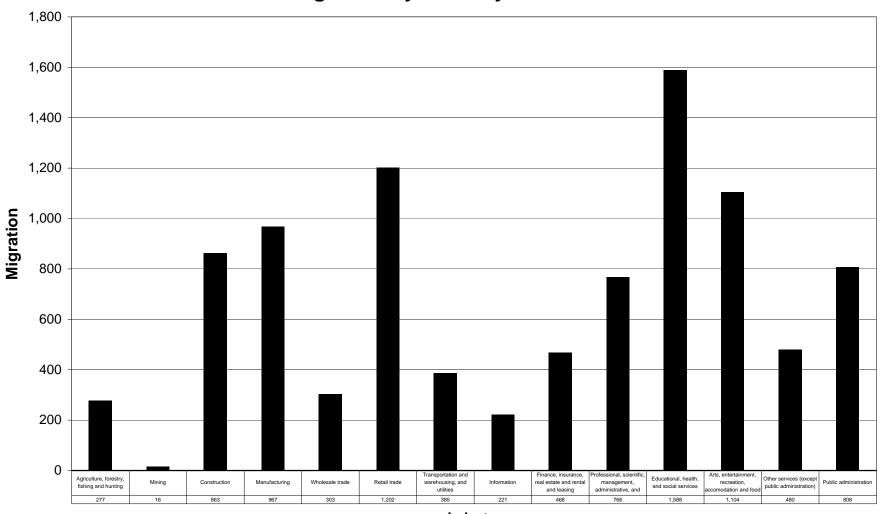
Industry

Imperial County, California In Migration by Industry 1995 - 2000



Industry

Imperial County, California Out Migration by Industry 1995 - 2000



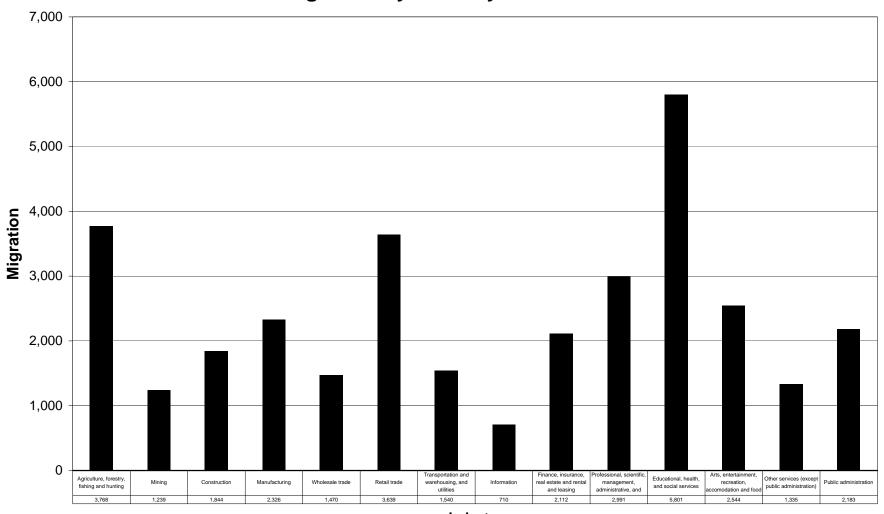
Industry

Kern County, California Net Migration by Industry 1995 - 2000



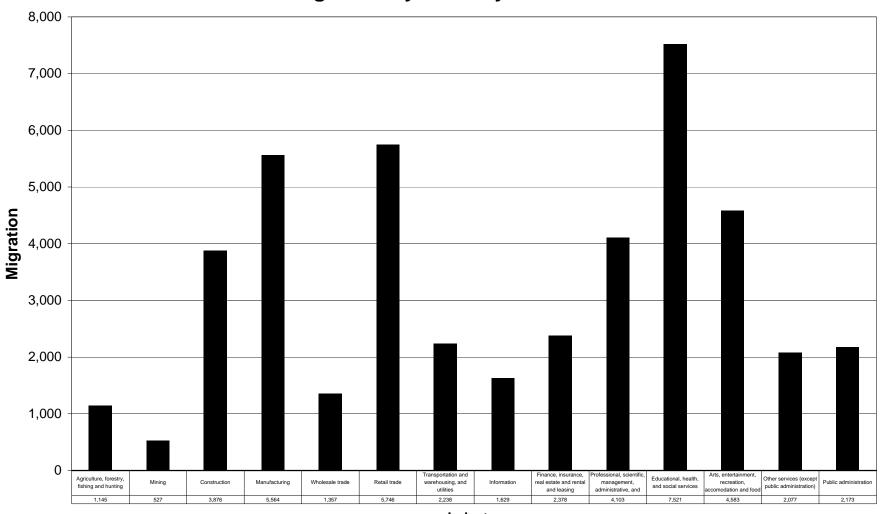
Industry

Kern County, California In Migration by Industry 1995 - 2000



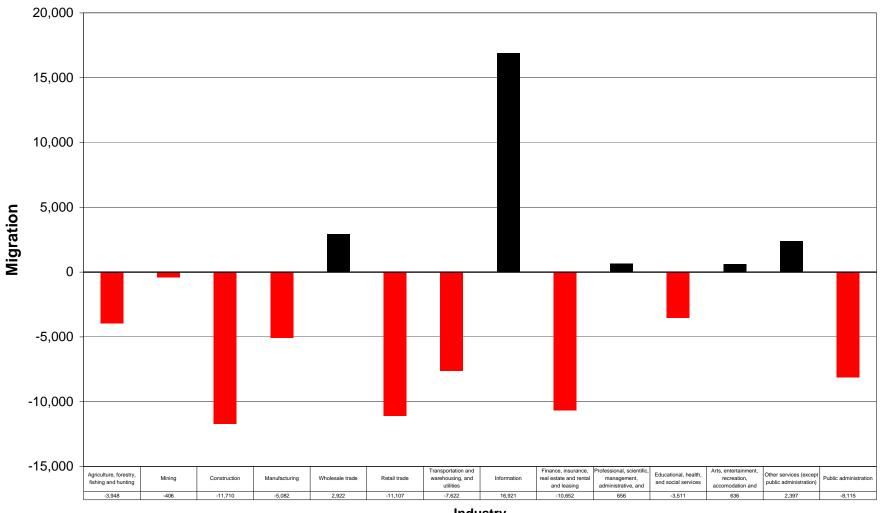
Industry

Kern County, California Out Migration by Industry 1995 - 2000



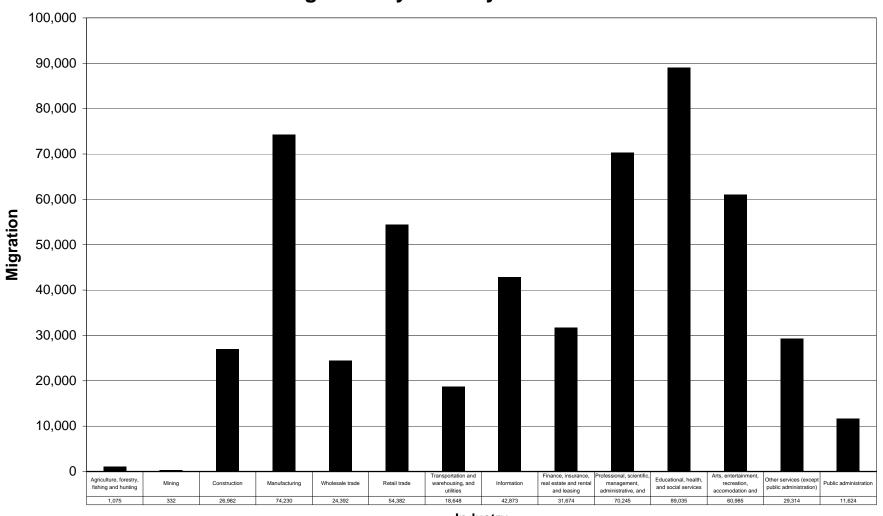
Industry

Los Angeles County, California Net Migration by Industry 1995 - 2000



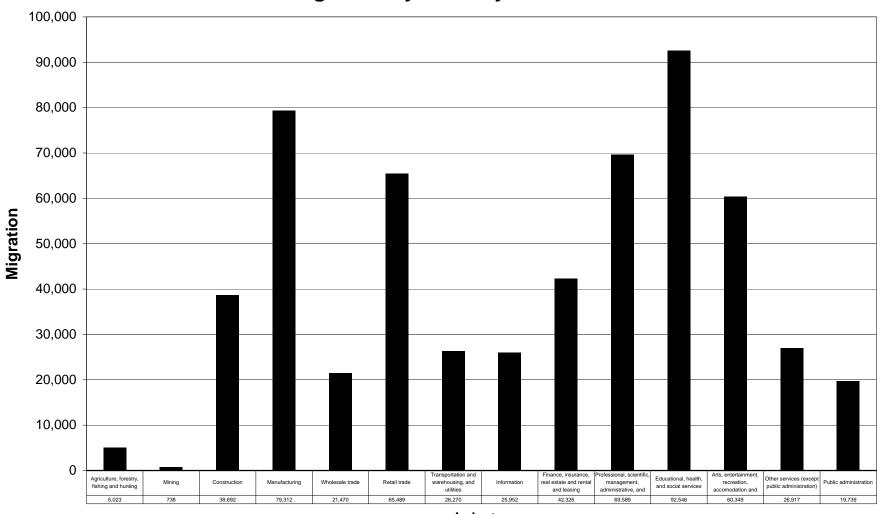
Industry

Los Angeles County, California In Migration by Industry 1995 - 2000



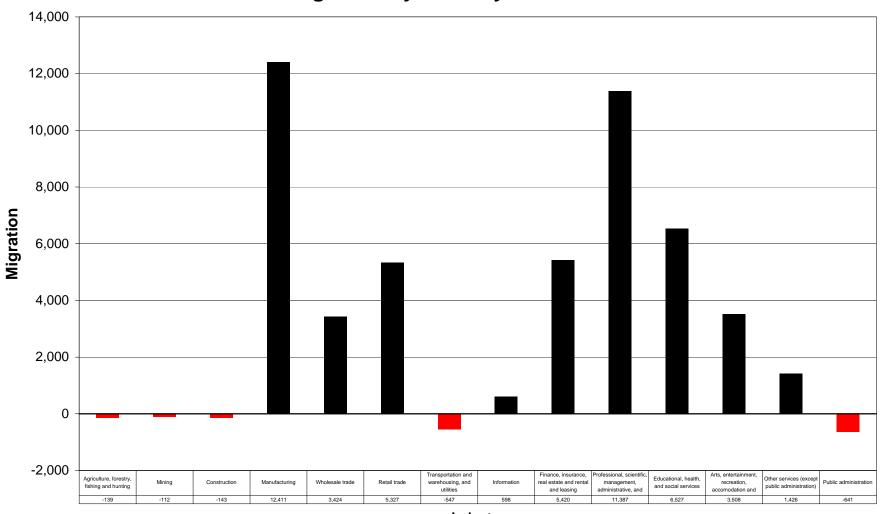
Industry

Los Angeles County, California Out Migration by Industry 1995 - 2000



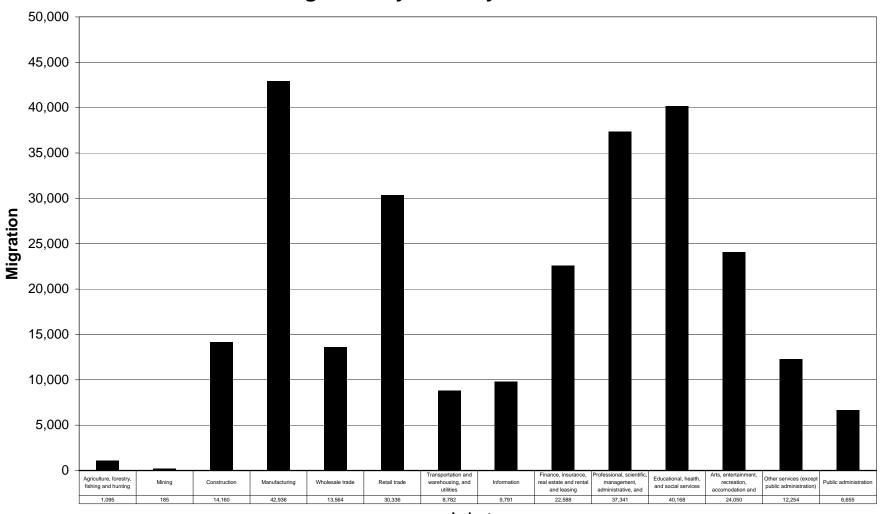
Industry

Orange County, California Net Migration by Industry 1995 - 2000



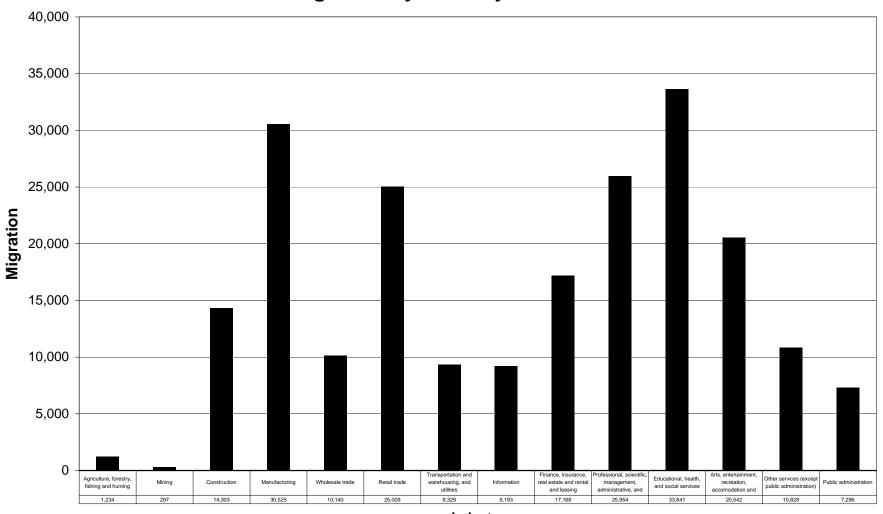
Industry

Orange County, California In Migration by Industry 1995 - 2000



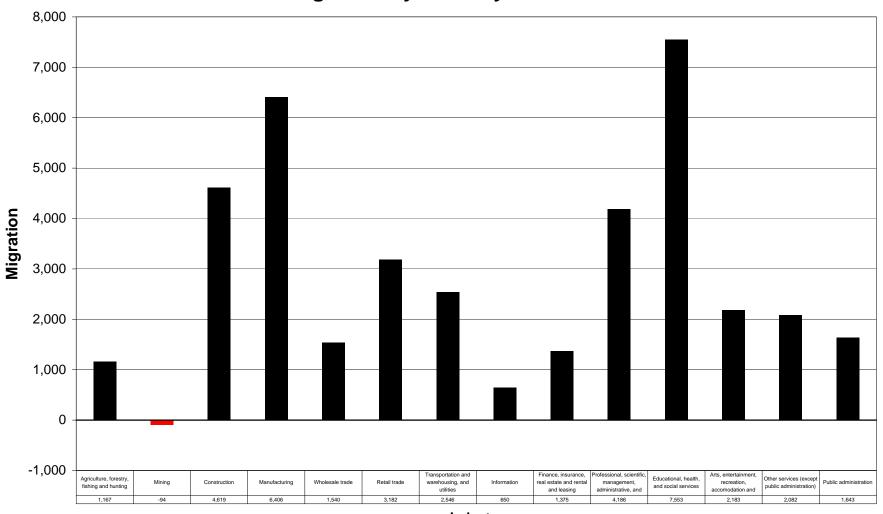
Industry

Orange County, California Out Migration by Industry 1995 - 2000



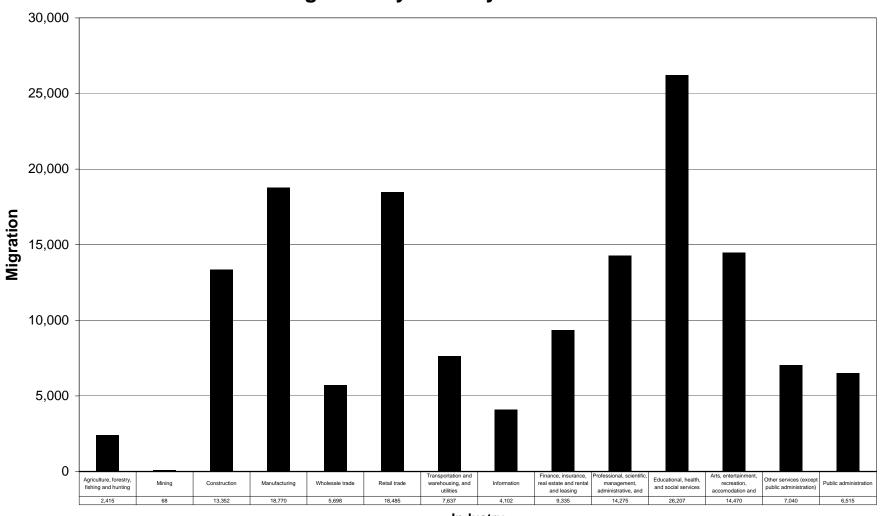
Industry

Riverside County, California Net Migration by Industry 1995 - 2000



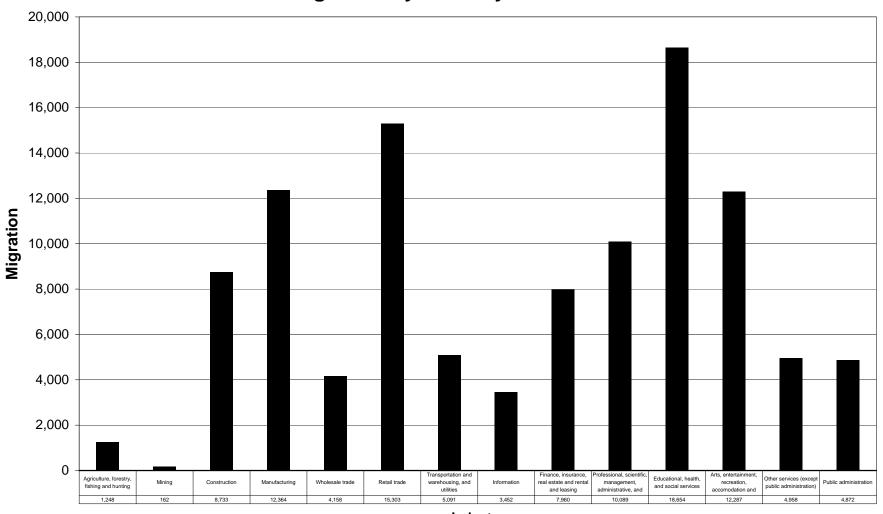
Industry

Riverside County, California In Migration by Industry 1995 - 2000



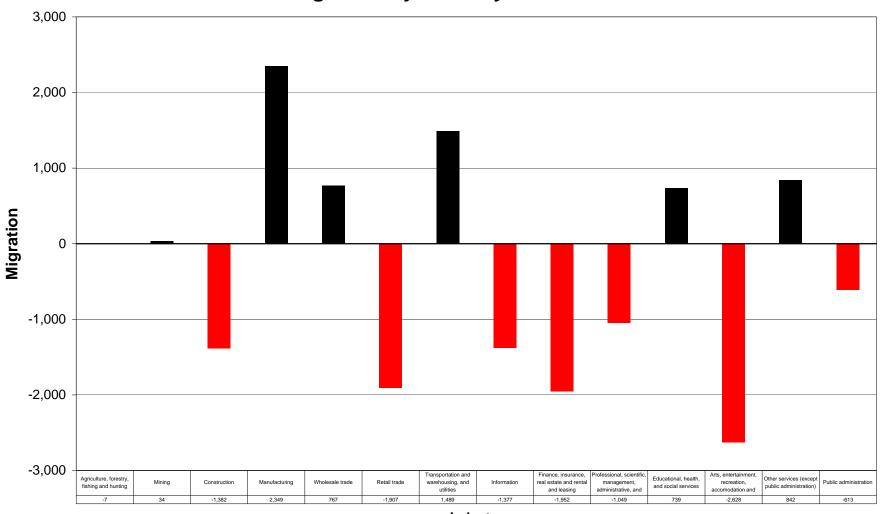
Industry

Riverside County, California Out Migration by Industry 1995 - 2000



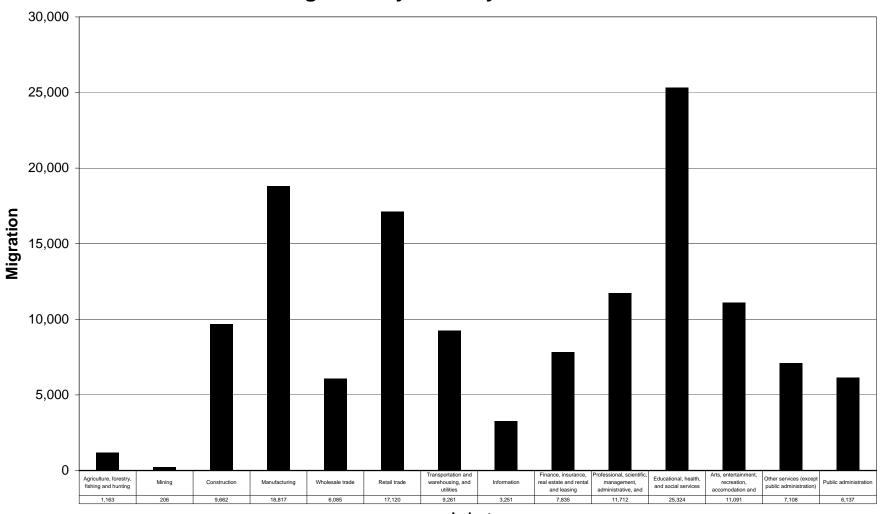
Industry

San Bernardino County, California Net Migration by Industry 1995 - 2000



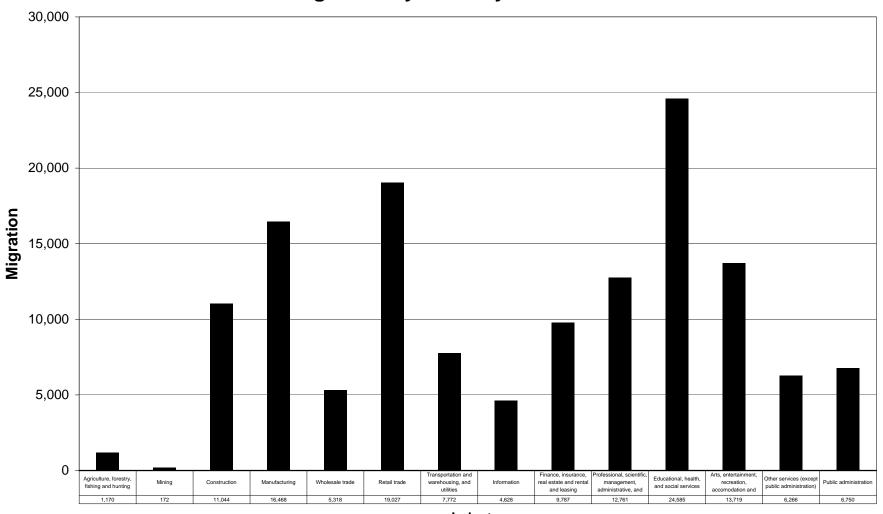
Industry

San Bernardino County, California In Migration by Industry 1995 - 2000



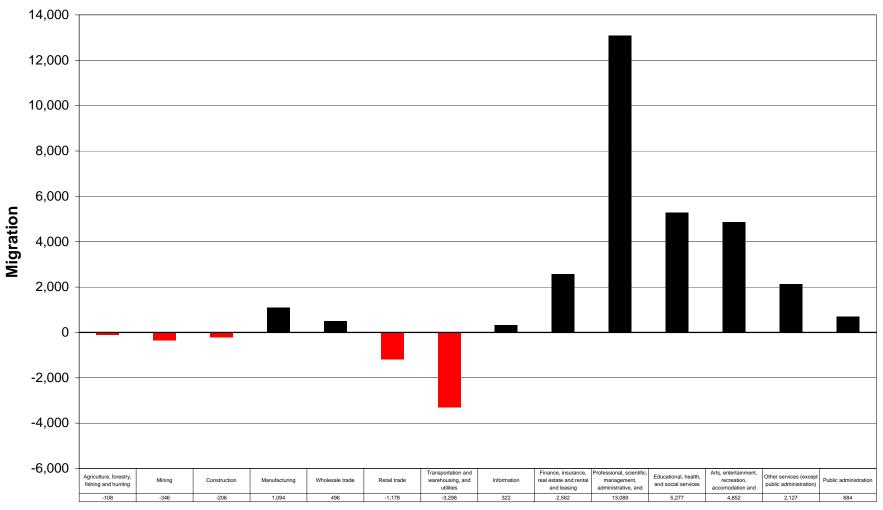
Industry

San Bernardino County, California Out Migration by Industry 1995 - 2000



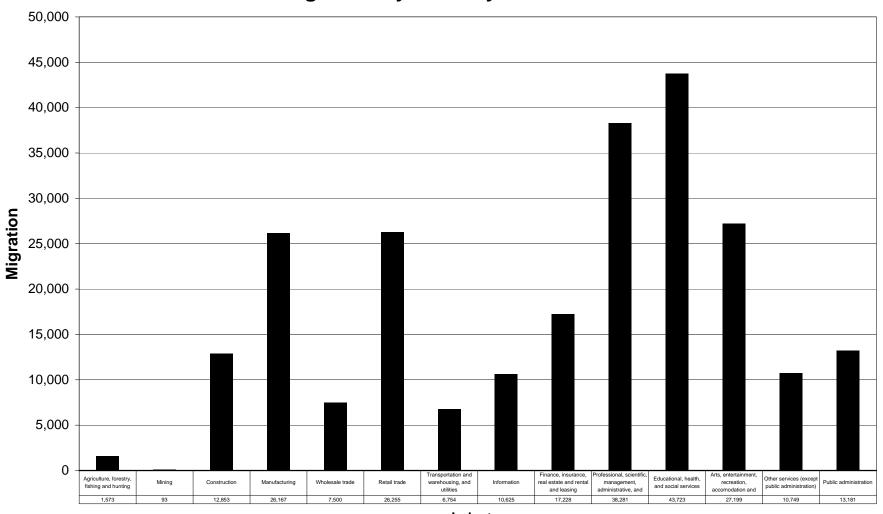
Industry

San Diego County, California Net Migration by Industry 1995 - 2000



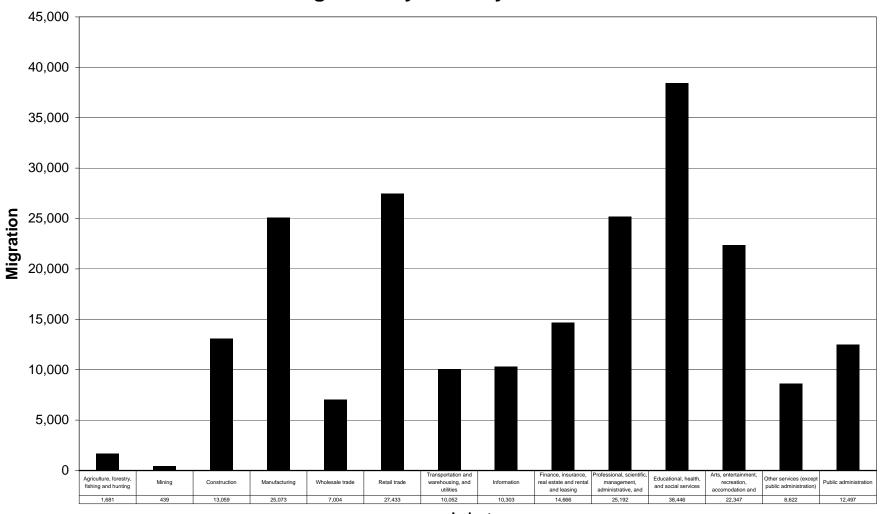
Industry

San Diego County, California In Migration by Industry 1995 - 2000



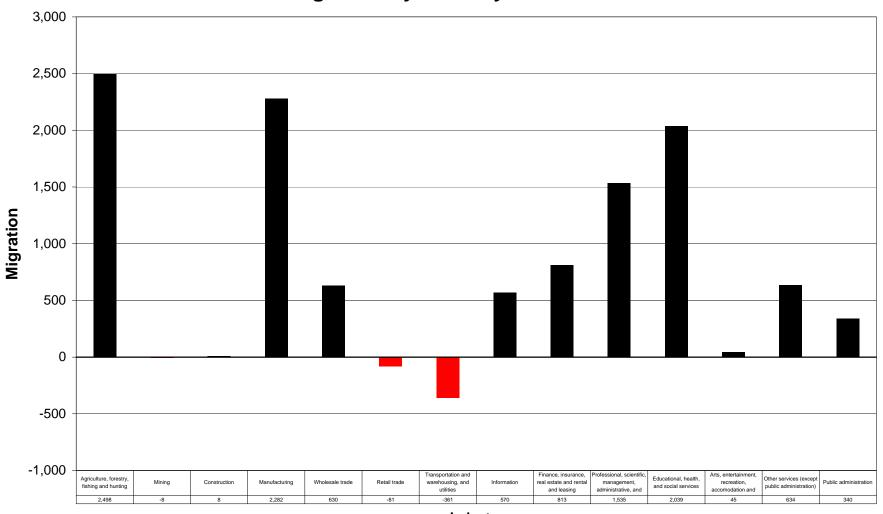
Industry

San Diego County, California Out Migration by Industry 1995 - 2000



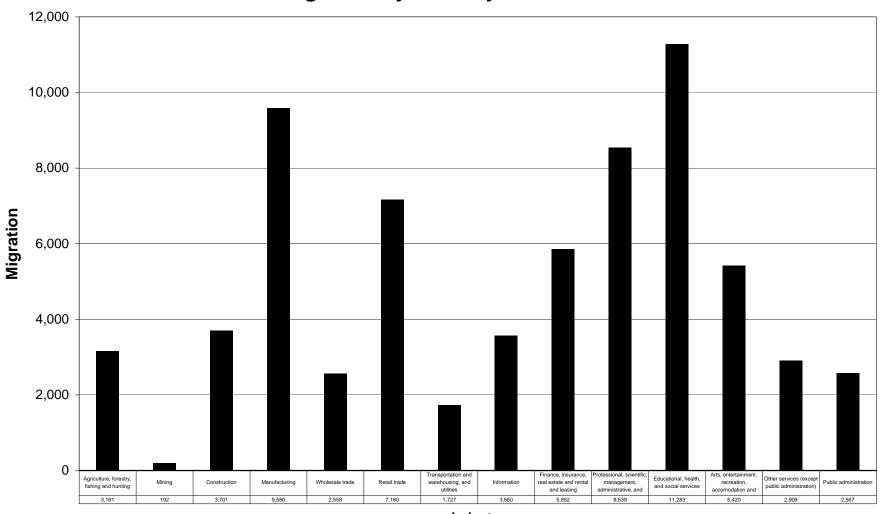
Industry

Ventura County, California Net Migration by Industry 1995 - 2000



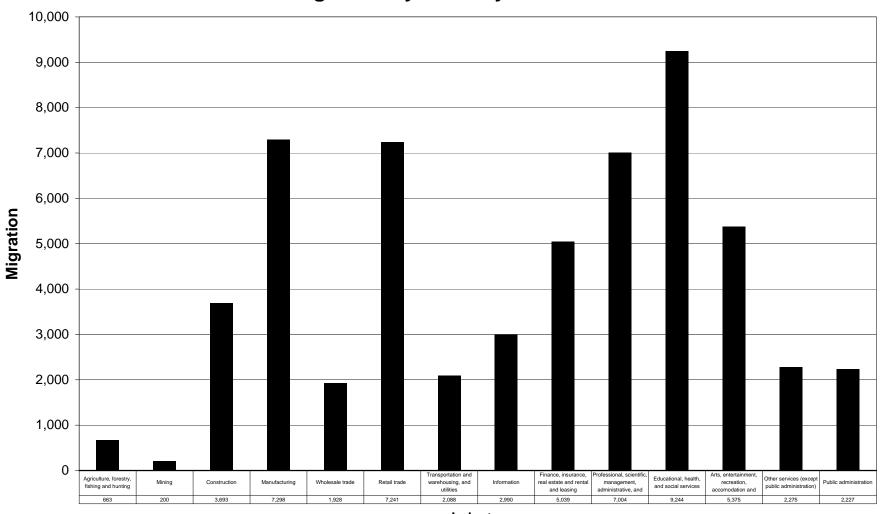
Industry

Ventura County, California In Migration by Industry 1995 - 2000



Industry

Ventura County, California Out Migration by Industry 1995 - 2000



Industry

FIPS	COUNTY	INDUSTRY	INFLOW	OUTFLOW	NET_MIGRATION	INFLOWINTL NE	T_MIGRATION_WITH_INFLOWINTL	INFLOW_AND_INFLOWINTL
06025	Imperial	Agriculture, forestry, fishing and hunting	357	277	80	422	502	779
06025	Imperial	Mining	24	16	8	0	8	24
06025	Imperial	Construction	369	863	-494	97	-397	466
06025	Imperial	Manufacturing	248	967	-719	214	-505	462
06025	Imperial	Wholesale trade	230	303	-73	187	114	417
06025	Imperial	Retail trade	432	1,202	-770	234	-536	666
06025	Imperial	Transportation and warehousing, and utilities	229	385	-156	38	-118	267
06025	Imperial	Information	75	221	-146	31	-115	106
06025	Imperial	Finance, insurance, real estate and rental and leasing	166	468	-302	48	-254	214
06025	Imperial	Professional, scientific, management, administrative, and waste management services	262	766	-504	80	-424	342
06025	Imperial	Educational, health, and social services	763	1,588	-825	125	-700	888
06025	Imperial	Arts, entertainment, recreation, accomodation and food services	294	1,104	-810	172	-638	466
06025	Imperial	Other services (except public administration)	232	480	-248	83	-165	315
06025	Imperial	Public administration	755	806	-51	68	17	823
06029	Kern	Agriculture, forestry, fishing and hunting	1,583	1,145	438	2,185	2,623	3,768
06029	Kern	Mining	1,117	527	590	122	712	1,239
06029	Kern	Construction	1,500	3,876	-2,376	344	-2,032	1,844
06029	Kern	Manufacturing	2,065	5,564	-3,499	261	-3,238	2,326
06029	Kern	Wholesale trade	1,118	1,357	-239	352	113	1,470
06029	Kern	Retail trade	3,153	5,746	-2,593	486	-2,107	3,639
06029	Kern	Transportation and warehousing, and utilities	1,352	2,238	-886	188	-698	1,540
06029	Kern	Information	667	1,629	-962	43	-919	710
06029	Kern	Finance, insurance, real estate and rental and leasing	2,023	2,378	-355	89	-266	2,112
06029	Kern	Professional, scientific, management, administrative, and waste management services	2,571	4,103	-1,532	420	-1,112	2,991
06029	Kern	Educational, health, and social services	5,375	7,521	-2,146	426	-1,720	5,801
06029	Kern	Arts, entertainment, recreation, accomodation and food services	2,112		-2,471	432	-2,039	2,544
06029	Kern	Other services (except public administration)	1,166	2,077	-911	169	-742	
06029	Kern	Public administration	1,950		-223	233	10	2,183
06037	Los Angeles	Agriculture, forestry, fishing and hunting	530	5,023	-4,493	545	-3,948	1,075
06037	Los Angeles	Mining	281	738	-457	51	-406	332
06037	Los Angeles	Construction	12,907	38,692	-25,785	14,075	-11,710	26,982
06037	Los Angeles	Manufacturing	34,219	79,312	-45,093	40,011	-5,082	74,230
06037	Los Angeles	Wholesale trade	13,304	21,470	-8,166	11,088	2,922	24,392
06037	Los Angeles	Retail trade	34,915	65,489	-30,574	19,467	-11,107	54,382
06037	Los Angeles	Transportation and warehousing, and utilities	12,996	26,270	-13,274	5,652	-7,622	18,648
06037	Los Angeles	Information	36,100	25,952	10,148	6,773	16,921	42,873
	Los Angeles	Finance, insurance, real estate and rental and leasing	25,198		-17,128	6,476	-10,652	31,674
06037	Los Angeles	Professional, scientific, management, administrative, and waste management services	49,136	69,589	-20,453	21,109	656	70,245
06037	Los Angeles	Educational, health, and social services	68,408		-24,138	20,627	-3,511	89,035
	Los Angeles	Arts, entertainment, recreation, accomodation and food services	36,718		-23,631	24,267	636	60,985
06037	Los Angeles	Other services (except public administration)	15,558		-11,359	13,756	2,397	29,314
06037	Los Angeles	Public administration	9,959		-9,780	1,665	-8,115	11,624
06059	Orange	Agriculture, forestry, fishing and hunting	237	1,234	-997	858	-139	1,095
06059	Orange	Mining	168	-	-129	17	-112	The state of the s
06059	Orange	Construction	9,611	14,303	-4,692	4,549	-143	14,160
06059	Orange	Manufacturing	29,947	-	-578	12,989	12,411	42,936
06059	Orange	Wholesale trade	10,897	10,140	757	2,667	3,424	13,564
06059	Orange	Retail trade	24,963		-46	5,373	5,327	30,336
06059	Orange	Transportation and warehousing, and utilities	7,643		-1,686	1,139	-547	8,782
06059	Orange	Information	8,628		-565	1,163	598	9,791
06059	Orange	Finance, insurance, real estate and rental and leasing	20,902		3,734	1,686	5,420	22,588
06059	Orange	Professional, scientific, management, administrative, and waste management services	29,015		3,061	8,326	11,387	37,341
06059	Orange	Educational, health, and social services	34,522		881	5,646	6,527	40,168
06059	Orange	Arts, entertainment, recreation, accomodation and food services	16,653		-3,889	7,397	3,508	24,050
06059	Orange	Other services (except public administration)	8,346		-2,482	3,908	1,426	12,254
	Orange	Public administration	6,192		-1,104	463	-641	6,655
100000	90		5,102	.,200	.,104		041	0,000

6065	Riverside	Agriculture, forestry, fishing and hunting	1,150	1,248	-98	1,265	1,167	2
6065	Riverside	Mining	64	162	-98	4	-94	_
6065	Riverside	Construction	11,347	8,733	2,614	2,005	4,619	13
6065	Riverside	Manufacturing	16,786	12,364	4,422	1,984	6,406	18
6065	Riverside	Wholesale trade	5,143	4,158	985	555	1,540	5
6065	Riverside	Retail trade	17,221	15,303	1,918	1,264	3,182	18
6065	Riverside	Transportation and warehousing, and utilities	7,372	5,091	2,281	265	2,546	7
6065	Riverside	Information	3,890	3,452	438	212	650	4
6065	Riverside	Finance, insurance, real estate and rental and leasing	9.059	7,960	1,099	276	1,375	9
6065	Riverside	Professional, scientific, management, administrative, and waste management services	12,430	10,089	2,341	1,845	4,186	14
6065	Riverside	Educational, health, and social services	24,554	18,654	5,900	1,653	7,553	26
6065	Riverside	Arts, entertainment, recreation, accomodation and food services	12,190	12,287	-97	2,280	2,183	14
6065	Riverside	Other services (except public administration)	6,191	4,958	1,233	849	•	''
6065	Riverside	Public administration	6,289	4,872	1,417	226	2,082	
6071	San Bernardino	Agriculture, forestry, fishing and hunting	755	1,170	-415	408	1,643 -7	
6071	San Bernardino	Mining	185	172	13	21		
6071	San Bernardino	•	8,270	11,044		1,392	34	
6071		Construction	15,823		-2,774		-1,382	
6071	San Bernardino	Manufacturing	5,391	16,468	-645	2,994	2,349	1
	San Bernardino	Wholesale trade		5,318	73	694	767	
6071	San Bernardino	Retail trade	15,416	19,027	-3,611	1,704	-1,907	1
6071	San Bernardino	Transportation and warehousing, and utilities	8,551	7,772	779	710	1,489	
6071	San Bernardino	Information	3,075	4,628	-1,553	176	-1,377	
6071	San Bernardino	•	7,285	9,787	-2,502	550	-1,952	
6071	San Bernardino	Professional, scientific, management, administrative, and waste management services	10,258	12,761	-2,503	1,454	-1,049	1
6071	San Bernardino	Educational, health, and social services	23,655	24,585	-930	1,669	739	2
6071		Arts, entertainment, recreation, accomodation and food services	9,267	13,719	-4,452	1,824	-2,628	1
6071	San Bernardino	Other services (except public administration)	6,011	6,266	-255	1,097	842	
6071	San Bernardino	Public administration	5,734	6,750	-1,016	403	-613	
6073	San Diego	Agriculture, forestry, fishing and hunting	805	1,681	-876	768	-108	
6073	San Diego	Mining	67	439	-372	26	-346	
6073	San Diego	Construction	9,903	13,059	-3,156	2,950	-206	1
6073	San Diego	Manufacturing	19,655	25,073	-5,418	6,512	1,094	2
6073	San Diego	Wholesale trade	6,174	7,004	-830	1,326	496	
6073	San Diego	Retail trade	22,124	27,433	-5,309	4,131	-1,178	2
6073	San Diego	Transportation and warehousing, and utilities	5,846	10,052	-4,206	908	-3,298	
6073	San Diego	Information	9,167	10,303	-1,136	1,458	322	•
6073	San Diego	Finance, insurance, real estate and rental and leasing	15,476	14,666	810	1,752	2,562	1
6073	San Diego	Professional, scientific, management, administrative, and waste management services	31,281	25,192	6,089	7,000	13,089	3
	San Diego	Educational, health, and social services	37,675	38,446	-771	6,048	5,277	2
6073	San Diego	Arts, entertainment, recreation, accomodation and food services	21,202	22,347	-1,145	5,997	4,852	2
	San Diego	Other services (except public administration)	8,155	8,622	-467	2,594	2,127	1
6073	San Diego	Public administration	11,729	12,497	-768	1,452	684	·
6111	Ventura	Agriculture, forestry, fishing and hunting	1,152	663	489	2,009	2,498	
6111	Ventura	Mining	187	200	-13	5	-8	
6111		· ·	3,180	3,693	-513	521	-0	
6111	Ventura Ventura	Construction	3,180 8,096			1,484	2,282	
		Manufacturing Wholesele trade		7,298	798	420		
6111	Ventura	Wholesale trade	2,138	1,928	210		630	
6111	Ventura	Retail trade	6,240	7,241	-1,001	920	-81	
6111	Ventura	Transportation and warehousing, and utilities	1,552	2,088	-536	175	-361	
6111	Ventura	Information	3,312	2,990	322	248	570	
6111	Ventura	Finance, insurance, real estate and rental and leasing	5,532	5,039	493	320	813	
6111	Ventura	Professional, scientific, management, administrative, and waste management services	7,529	7,004	525	1,010	1,535	
6111	Ventura	Educational, health, and social services	10,499	9,244	1,255	784	2,039	1
6111	Ventura	Arts, entertainment, recreation, accomodation and food services	4,171	5,375	-1,204	1,249	45	
6111	Ventura	Other services (except public administration)	2,357	2,275	82	552	634	
	Ventura	Public administration	2,442	2,227	215	125	340	

Census 2000 Migration DVD