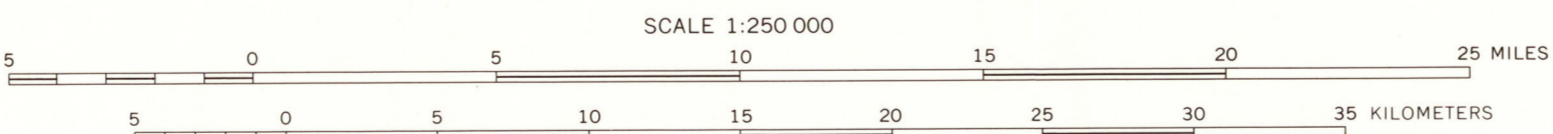
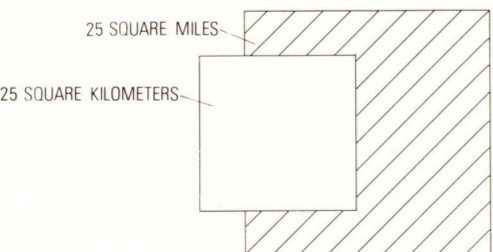

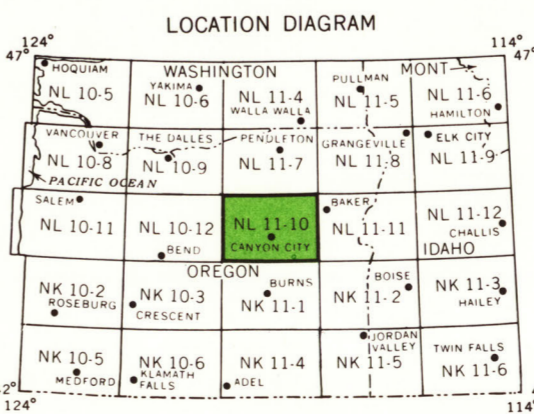


Base from U.S. Geological Survey, 1955-70



LAND USE AND LAND COVER, 1974-76
CANYON CITY, OREGON



M(200)583
250
C1684
1981
copy 1

For sale by Branch of Distribution, U.S. Geological Survey,
Box 25286, Federal Center, Denver, CO 80225