

SITE 3 PART OF CHRYSE

Scale 1:250,000

HAROLD MASURSKY AND GEORGE W. COLTON

EXPLANATION

REGIONAL UNITS

sp	smooth plains
spb	smooth plains, bright
ch	channel deposits, smooth
cp	crater plumes, light
pl	plateau material

CRATER UNITS

c	crater material, undifferentiated
---	-----------------------------------








cr	cw	cf	ccp	cwf
----	----	----	-----	-----


cr - rim material
 cw - wall material
 cf - floor material
 ccp - central peak material
 cwf - wall & floor material,
 undifferentiated

VOLCANIC UNITS

vc	volcanic cone (prominent raised rim; obvious central depression)
----	--

LINE SYMBOLS

	prominent rim crest
	buried crater
	scarp; barb points down slope
	contact
	fault; bar and bell on downthrown side
	shallow, channel-like trough
	closed or nearly closed depression



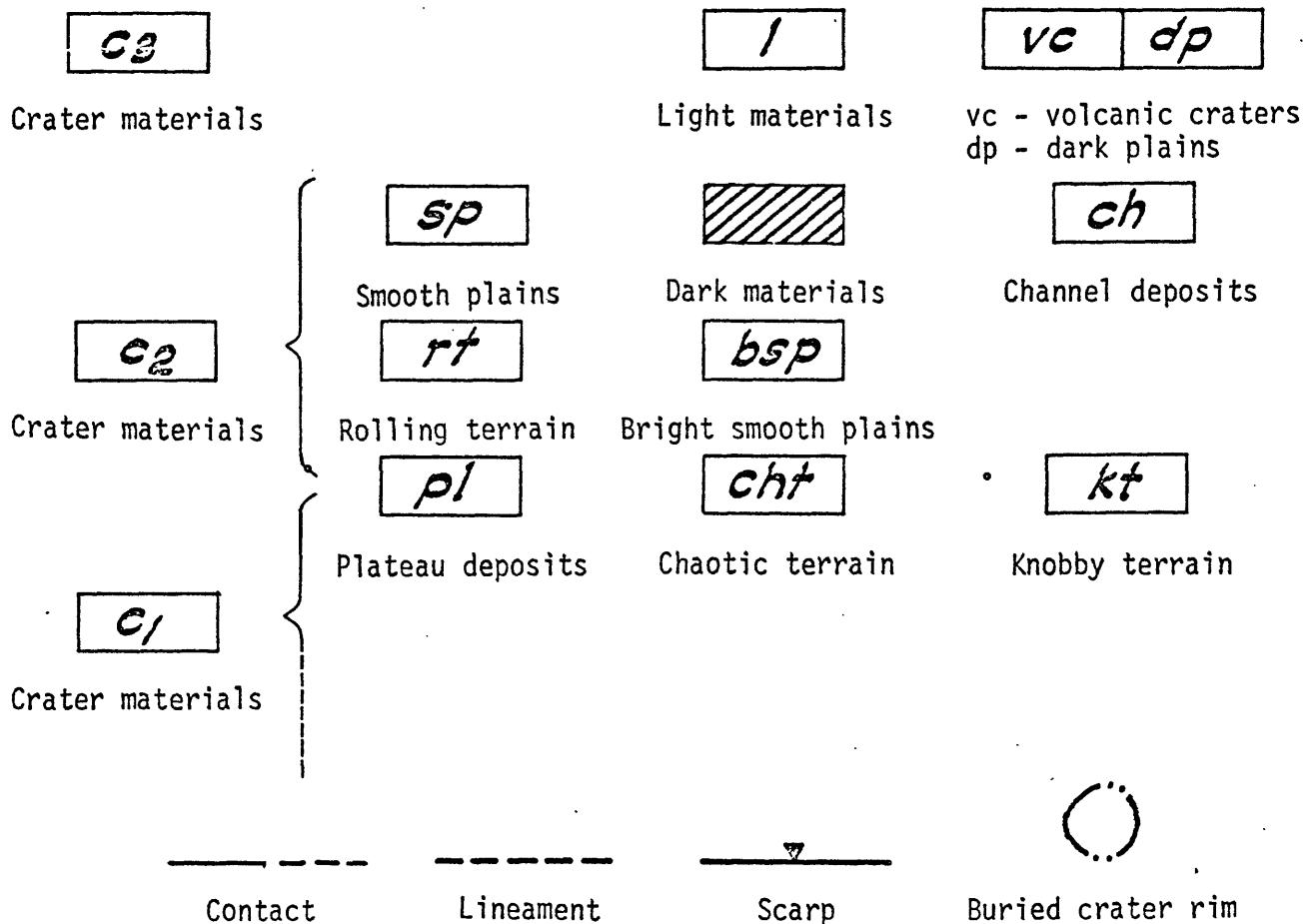
1637

SITE 3

Scale 1:1,000,000

N. J. TRASK

EXPLANATION



YES 1 1970

DELETED